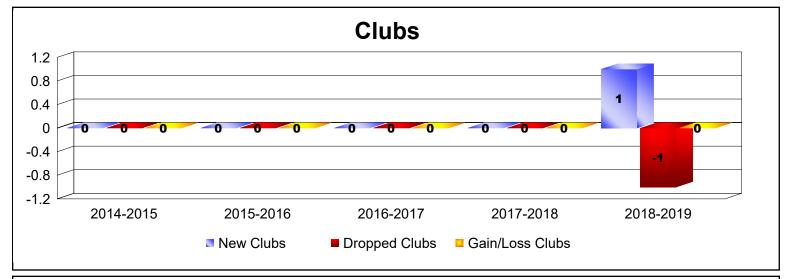
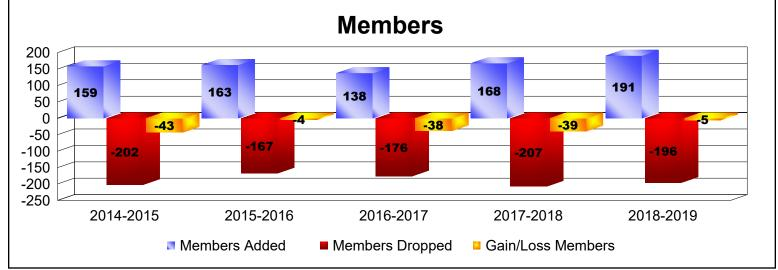
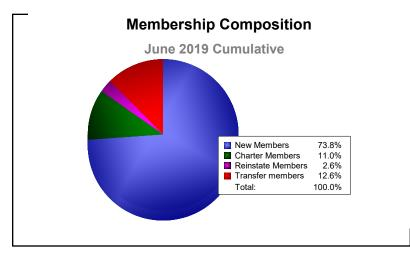
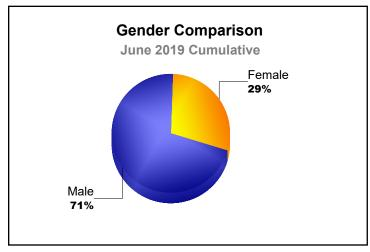
District 201V3 As of June 2019 Cumulative

Year	New Clubs	Dropped Clubs	Gain/ Loss Clubs	New Members	Charter Members	Reinstate Members	Transfer Members	Total Member Added	Total Members Dropped	Gain/ Loss Members
2014-2015	0	0	0	124	2	7	26	159	-202	-43
2015-2016	0	0	0	130	2	12	19	163	-167	-4
2016-2017	0	0	0	102	1	4	31	138	-176	-38
2017-2018	0	0	0	135	0	13	20	168	-207	-39
2018-2019	1	-1	0	141	21	5	24	191	-196	-5
Average	0	0	0	126	5	8	24	164	-190	-26









MBR0065 Page 1 of 1 10/23/2019 1:29:17PM